

MITRE SLOT BASE

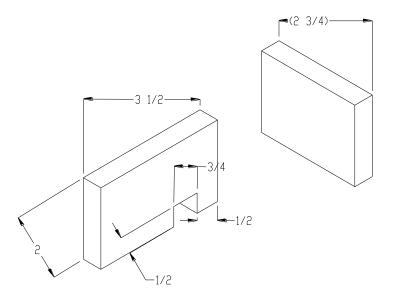
MAKING A HEIGHT FIXTURE FOR THE MITRE SLOT BASE

ITEMS NEEDED:

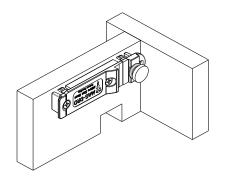
- 1. MAG-DRO Mitre Slot Base
- 2. ¾" X 3" X 9" board
- 3. 4 each 1 1/8" long drywall screws
- 4. Clamp

INSTRUCTIONS:

1. Cut the board to match the drawing shown



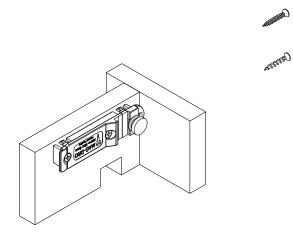
2. Screw the Mitre Slot Base with 2-drywall screws to the main board as shown in drawing.



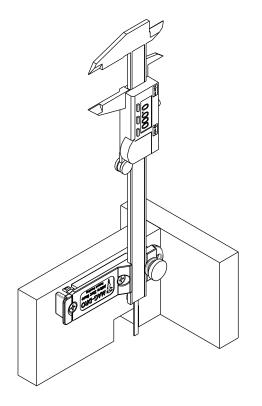
Patent Pending MAG-DRO, INC. www.mag-dro.com



3. With the boards pressed down on a flat surface clamp the boards together and screw the 2-drywall screws flush. Remove the clamp from the unit.



4. Test to make sure that the unit sits flat



Patent Pending MAG-DRO, INC. www.mag-dro.com