## MADE IN THE USA

Keep it attached for quick retrieval and placement.

Fits most 6" Calipers Works on most flat steel surfaces



Steel plate and 4 screws included to make your own height gauge. Additional screws and wood required.

> Patent Pending and Patent: 7,735,237





Table Saw



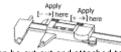
Blade run-out

## MAG-DRO® MAGNETIC CALIPER BASE



Vertical and horizontal fine adjustments using your calipers

For tips and videos visit our website: WWW.MAG-DRO.COM



Arrows can be cut out and attached to calipers as shown in figure above, for clarity and direction.



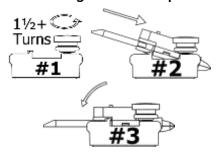


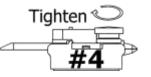
Table Saw fence alignment (shim Cross Slide to raise center; retract calipers before sliding)



Squaring the MAG-DRO Caliper Base to the fence (if desired)

## **Attaching Base to Calipers**





Note: when removing caliper base from caliper, loosen thumb screw 11/2+ times

Open for more instructions and uses

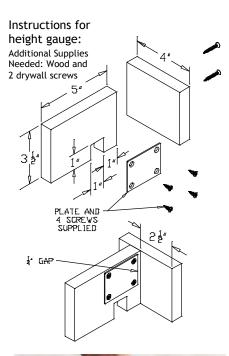
## Warnings:



Overhang snag hazard



Do NOT angle on vertical surface





Close Caliper Before Removing

LIMITED WARRANTY: A one year limited warranty is provided for repair or replacement of Caliper Base against manufacturing or material defects.

Caliper with Caliper Base should be used with care. especially when caliper depth probe is extended, MAG-DRO will not accept responsibility for damage to calipers.

\*Caliper not included